

February 2015 Q1 (March 2014 – May 2014) Corporate Presentation

July 17, 2014

Ichigo Group Holdings Co., Ltd. (2337)

 $\textcircled{\sc c}$ 2014 Ichigo Group Holdings Co., Ltd. All rights reserved.



Creating peace of mind through honest and committed management.

Shift Up 2016 Mid-Term Plan

Commitment: 100% Shift Up 2016 Achievement

- JPX-Nikkei 400 Entry as Additional Shift Up 2016 Goal
- Q1 Operating Profit 2.9X, Net Profit 1.4X Year-on-Year
- Segment Breakdown
- Long-Term Debt Structure

Full-Service Real Estate

- Ichigo REIT Growth
- Asset Acquisitions Ahead of Plan
- Asset Acquisition Breakdown
- Value-Add Sample Earnings Model
- Value-Add Case Tokyo Central Office

Clean Energy

- Expansion on Track
- Plant Construction Visuals
- Plant Comprehensive Certification (2nd in Japan)
- NOI Forecast & Power Generation vs. Plan

Appendices: Financial & Real Estate Data



About Ichigo Group

Shift Up 2016 Mid-Term Plan

Key Performance Indicators (KPI) – 100% Achievement in FY14/2

Million	ven)	

	Feb 13 (Actual)	Feb 14 (Plan)	Feb 14 (Actual)	Feb 15 (Plan)	Feb 16 (Plan)
Revenues	4,974	7,400	7,435	11,500	15,500
Operating Profit	1,844	3,900	3,912	7,700	11,400
Net Profit	1,637	4,000	4,526	6,040	9,050
EPS (yen)	3.66	8.69	9.83	12.17	18.25
Expense Coverage Ratio (Structural Profitability)	129%	139%	141%	150%	165%



Seek Tokyo Stock Exchange First Section Listing by February 2016

Commitment: 100% Shift Up 2016 Achievement



JPX-Nikkei 400 Entry as Additional Shift Up 2016 Goal

- Further materialize Ichigo's commitment to shareholders by becoming one of Japan's top 400 companies in terms of capital efficiency and shareholder performance
- 3-year average ROE (40% weighting), 3-year total operating profit (40% weighting), and market capitalization (20% weighting) are quantitative selection criteria, so Ichigo entry goal is a commitment to continue to increase ROE, operating profitability, and shareholder value
- Target achievement date: August 2016 annual index rebalance based upon FY16/2 Ichigo financials



Q1 Operating Profit 2.9X, Net Profit 1.4X Year-on-Year

High Value-Add sales drive profits despite lower revenues
 ✓ FY14/2 Q1 JPY 8B Real Estate & Value-Add sales, JPY 270M gross profit
 ✓ FY15/2 Q1 JPY 3.5B Real Estate & Value-Add sales, JPY 1.6B gross profit

<u>-eb 2015 Q1</u>						(Million yen)
	Feb 14 Q1 Actual	Feb 15 Q1 Actual	YOY	Full-Year Forecast	vs. Full-Year Forecast	FY14/2 Actual
Revenues	11,023	6,528	0.6X	42,000	15.5%	35,101
Operating Profit	767	2,236	2.9X	7,700	29.0%	3,912
Recurring Profit	742	2,056	2.8X	6,500	31.6%	3,597
Net Profit	1,360	1,864	1.4X	6,055	30.8%	4,526
EPS (yen)	3.03	3.75	1.2X	12.17	30.8%	9.83
Fixed Revenues	1,026	1,639	1.6X	-	-	4,917
Fixed Expenses (Fixed SG&A + Interest Expense)	803	1,079	1.3X	-	-	3,499
Expense Coverage Ratio (Structural Profitability)	128%	152%	1.2X	-	-	141%



Segment Breakdown

- Growth Investments Driving Operating Profit in Real Estate and Value-Add
- Newly Operational Solar Plants in Clean Energy

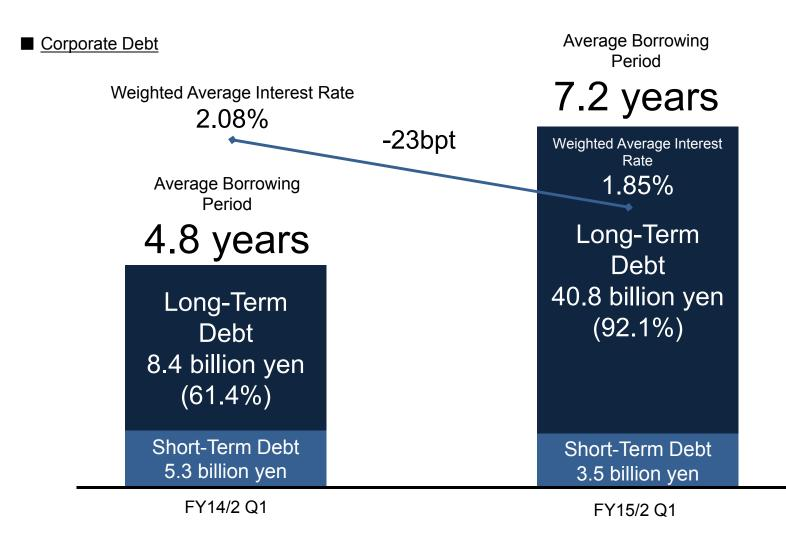
Operating Profit Revenues Feb 15 Feb 15 Segment **Earnings Drivers** Feb 2014 Q1 Feb 15 Q1 Change (YoY) Full-Year Vs. Forecast Feb 2014 Q1 Feb 15 Q1 Change (YoY) Full-Year Vs. Forecast (Forecast) (Forecast) AM Fee gross profit 39% Asset Management 1,149 1,095 95% 3,634 30% 306 207 68% 536 REIT: 193M. Private: 32M Increased Rental Income
Real Estate Capital Gains: 452M **Real Estate** 556 1,322 238% 15,591 9% 200 831 416% 3,000 28% Increased Rental Income Value-Add 8,912 3,964 45% 21,983 18% 411 1,412 344% 4,905 29% Real Estate Capital Gains: 1.115M 0 125 793 16% - 81 - 41 - 157 - · Solar electricity sales gross profit : 40M **Clean Energy** 405 19 5% 0 - 43 Others - 3 - • Advisory Fee gross profit : 21M - 4 Total 11,023 6,528 59% 42,000 16% 834 2,405 288% 8,241 29% Adjustment (including offsets - 66 - 169 - 541 --of cross-segment transactions) 11,023 6,528 59% 42,000 16% 767 2,236 292% 7,700 29% Total



(Million yen)

Long-Term Debt Structure

- 92% of debt is now long-term (vs. 61% FY14/2 Q1)
- Lengthened average debt tenure by 2.4 years YOY



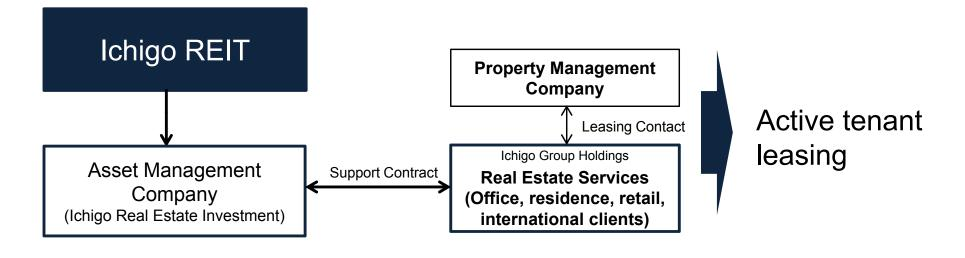


Full-Service Real Estate



Asset Management Ichigo REIT Growth

- Increased Property Acquisition Capacity through Public Offering
 - \checkmark Expanded bridge funds for Ichigo REIT
 - ✓ FY15/2 YTD IGH real estate acquisitions of JPY 28B include potential Ichigo REIT assets
- Strengthening Leasing via Real Estate Services Division
 - \checkmark Direct leasing with specialized asset teams
 - ✓ Customized leasing reflecting the specific characteristics of each asset
 - ✓ Established a specialized team offering native English services





Real Estate & Value-Add Asset Acquisitions Ahead of Plan

- JPY 45B of acquisitions in 6 months since public offering
- Vs. planned JPY 80B of acquisitions for full-year FY15/2 (real estate JPY 69B, megasolar JPY 11B)
 - ✓ Already acquired JPY28B in real estate
 - ✓ Additional JPY16 billion in current real estate pipeline
- Real estate sales FY15/2 YTD = JPY 1.6B in capital gains and JPY 2B in net proceeds to be used for reinvestment





Real Estate & Value-Add Asset Acquisition Breakdown

- June 2014: 16 assets, JPY28B (Real Estate JPY9B, Value-Add JPY19B)
- Net JPY 16B increase in Real Estate for Sale on B/S

Real Estate

Asset Type	Location	Building Age	Acquisition Price	Date of Acquisition
Retail	Fukuoka	8	1-2 billion yen	2014/04
Office	Shinagawa-ku, Tokyo	22	>3 billion yen	2014/03
Office	Koriyama City, Fukushima	13	1-2 billion yen	2014/03
Office	Shinjuku-ku, Tokyo	20	1-2 billion yen	2014/03
Retail	Yokohama City, Kanagawa	12	1-2 billion yen	2014/05
		Total 5 Assets	9.2 billion yen	

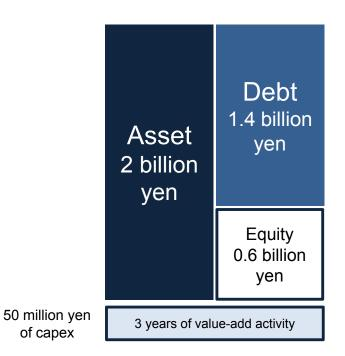
Value-Add

Asset Type	Location	Building Age	Acquisition Price	Date of Acquisition
Retail	Shibuya-ku, Tokyo	30	<1 billion yen	2014/03
Ground Lease	Fujisawa City, Kanagawa	-	1-2 billion yen	2014/03
Office	Shibuya-ku, Tokyo	4	1-2 billion yen	2014/04
Office	Shinagawa-ku, Tokyo	24	2-3 billion yen	2014/05
Office	Shinagawa-ku, Tokyo	21	1-2 billion yen	2014/05
Retail	Minato-ku, Tokyo	5	2-3 billion yen	2014/05
Residence	Kumamoto City, Kumamoto	7	>3 billion yen	2014/06
Office	Chiyoda-ku, Tokyo	20	<1 billion yen	2014/06
Office	Shinjuku-ku, Tokyo	27	1-2 billion yen	2014/06
Office	Chuo-ku, Tokyo	39	2-3 billion yen	2014/06
Office	Minato-ku, Tokyo	25	<1 billion yen	2014/06
		Total 11 Assets	18.7 billion yen	



Value-Add Sample Earnings Model

- 5.5% NOI, JPY 2B purchase, LTV 70%, 1.5% interest rate, JPY 50M capex, 20% increase in NOI, 3-year holding period
- Upgrade tenants, aesthetic improvement, remedy building code violations, earthquake retrofit, etc.



[At Acquisition] (110 million yen NOI/year) - (21 million yen interest/year) = 89 millionyen net income/year •Net income \div Investment = 14.8% return during investment [After Value-Add] (132 million yen NOI/year) - (21 million yen interest/year) = 111 millionyen net income/year •Net income \div Investment (2 billion + 50 million) = 17.1% return during investment \rightarrow Value-Add to increase NOI 20% at equivalent cap rate increases exit price by 20%: 2 billion yen * 120% = 2.4 billion yen \rightarrow 2.4 billion yen – (2 billion yen + 50 million yen) = 350 million yen capital gain [Result] •650 million ven investment generates 617 million ven over 3 years \rightarrow 31.6% p.a.



Value-Add Case – Tokyo Central Office



	Property Summary
Address	Mita, Minato-ku, Tokyo
Zoning	Commercial
Land Area	181 tsubo (598㎡)
Building Area	1,046 tsubo (3,458㎡)
Rentable Area	717 tsubo (2,370㎡)
Structure	14 floors, reinforced concrete
Use By Floor	Offices (2F-11F), Residence (12F-14F)
Year Built	October 2011
Ownership	Sectional ownership
Access	6 min. walk from Tamachi Station
Remarks	Offices are 80% of the space (2F-11F)

- Acquired for a low price by taking on leasing risk
- − 1.0% NOI at acquisition → After leasing,
 5.9% NOI
- Raised occupancy from 40% to 80% in 5 months
- To further add value, introduced <u>Ichigo</u>
 <u>Layout Office</u> format to lower tenant movein costs and speed move-in



© 2014 Ichigo Group Holdings Co., Ltd. All rights reserved.

Clean Energy



Expansion on Track

- As of June 2014, 9 Megasolar Plants (11MW) Online
 - Total operating and in-development plants: 24 projects, 83MW (Feed-in tariff 40 yen: 20 projects, 34MW; 36yen: 4 projects, 49MW)
 - ✓ Of 15 in-development plants, 9 currently under construction

■ Total Megasolar Plants (24 projects, 83MW)

(9 projects, 11MW online by Apr 2014)

Megasolar	Area	Panel Output (MW)	Fixed Tariff (Pre-tax, yen)	Operation Start Date
Ichigo Tokushima Higashi-Okinosu ECO Power Plant	Shikoku	2.52	40	Aug-13
Ichigo Kiryu Okuzawa ECO Power Plant	Kanto	1.33	40	Sep-13
Ichigo Motomombetsu ECO Power Plant	Hokkaido	1.40	40	Feb-14
Ichigo Fuchu Jogecho Yano ECO Power Plant	Chugoku	0.99	40	Mar-14
Ichigo Muroran Hacchodaira ECO Power Plant	Hokkaido	1.24	40	Mar-14
Ichigo Engaru Kiyokawa ECO Power Plant	Hokkaido	1.12	40	Mar-14
Ichigo Yubetsu Barou ECO Power Plant	Hokkaido	0.80	40	Apr-14
Ichigo Iyo Nakayamacho Izubuchi ECO Power Plant	Shikoku	1.23	40	Apr-14
Ichigo Maebashi Naegashima ECO Power Plant	Kanto	0.67	40	Apr-14

Operation Schedule:

17 megasolar plants, 22MW online by Feb 2015 7 megasolar plants, 61MW online after Feb 2015

(15 projects, 72MW under development)

Megasolar	Area	Panel Output (MW)	Fixed Tariff (Pre-tax, yen)	Operation Start Date (expected)	Under Construction
Ichigo Betsukai Kawakamicho ECO Power Plant	Hokkaido	0.88	40	Oct-14	0
Ichigo Toyokoro Sasadamachi ECO Power Plant	Hokkaido	0.61	40	Oct-14	0
Ichigo Nakashibetsu Midorigaoka ECO Power Plant	Hokkaido	1.93	40	Nov-14	0
Ichigo Abira Toasa ECO Power Plant	Hokkaido	1.16	40	Nov-14	0
Ichigo Toyokoro ECO Power Plant	Hokkaido	1.03	40	Dec-14	0
Ichigo Higashi-Hiroshima Saijocho Taguchi ECO Power Plant	Chugoku	2.64	40	Jan-15	0
Ichigo Akkeshi Shirahama ECO Power Plant	Hokkaido	0.81	40	Jan-15	
Ichigo Engaru Higashimachi ECO Power Plant	Hokkaido	1.24	40	Feb-15	
Ichigo Nago Futami ECO Power Plant	Okinawa	8.44	40	Mar-15	0
lchigo Takamatsu Kokubunjicho Nii ECO Power Plant	Shikooku	2.43	36	Mar-15	0
Ichigo Miyakonojo Yasuhisacho ECO Power Plant	Kyushu	1.44	36	Jul-15	0
Ichigo Yonago Izumi ECO Power Plant	Chugoku	2.61	40	Dec-15	
Ichigo Yamaguchi Aionishi ECO Power Plant	Chugoku	1.13	40	Dec-15	
Ichigo Yamaguchi Sayama ECO Power Plant	Chugoku	2.36	36	Feb-16	
Ichigo Showamura Ogose ECO Power Plant	Kanto	43.01	36	Mar-17	



Plant Construction Visuals



Ichigo Toyokoro Sasadamachi ECO Power Plant



Ichigo Betsukai Kawakamicho ECO Power Plant



Ichigo Nago Futami ECO Power Plant



Ichigo Nakashibetsu Midorigaoka ECO Power Plant



Plant Comprehensive Certification (2nd in Japan)

Ichigo Kiryu Okuzawa ECO Power Plant recently received a domestic and international certification from third party inspection agency TÜV Rheinland Japan Ltd.

- $\checkmark\,$ Thorough on-site plant inspections throughout construction and operation
- ✓ Already widespread in Europe, such third party certification is becoming more widespread throughout Japan to promote megasolar plant reliability
- ✓ TÜV Rheinland is a top-in-class inspection agency with offices in 60 countries and a 140 year history
 - Ichigo Kiryu Okuzawa ECO Power Plant





© 2014 Ichigo Group Holdings Co., Ltd. All rights reserved.



Comprehensive Certification Certificate (TÜV Rheinland)

NOI Forecast & Power Generation vs. Plan

Post-depreciation NOI from 24 Projects (83MW) Forecast to Reach JPY 1.6B/Year



Power Generation to-date

	2013/08	2013/09	2013/10	2013/11	2013/12	2014/01	2014/02	2013/03	2014/04	2014/05	Total
Expected Power Generation(A) (kwh)	21,977	258,514	351,705	298,064	298,491	322,506	436,129	910,951	1,299,261	1,440,600	5,638,198
Actual Power Generation (B) (kwh)	13,606	300,871	335,627	345,417	320,292	390,386	406,844	963,171	1,445,602	1,611,799	6,133,616
Ratio (B/A)	61.91%	116.38%	95.43%	115.89%	107.30%	121.05%	93.29%	105.73%	111.26%	111.88%	108.79%



Power generation has exceeded expectations by 9%

Appendix: Financial & Real Estate Data

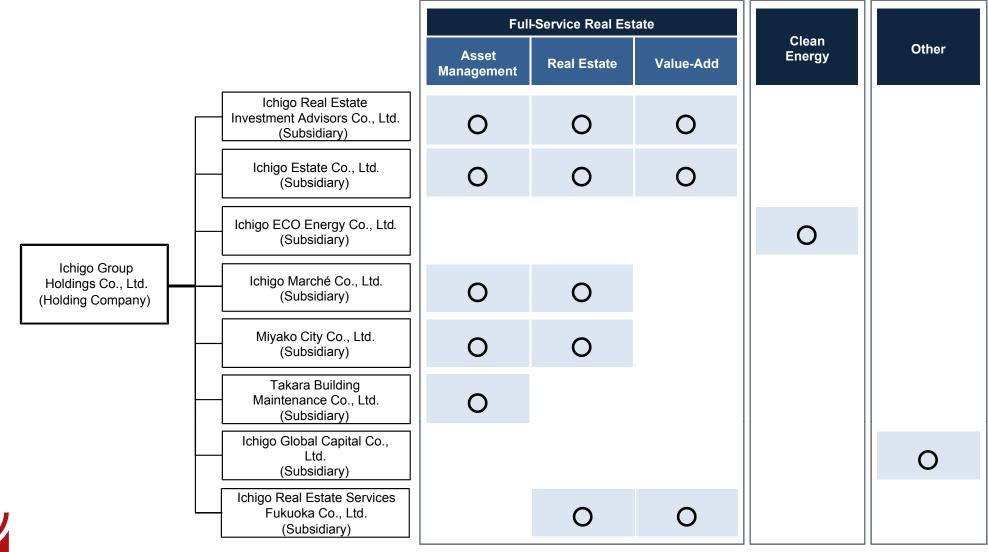


From this quarter, we are increasing our disclosure with respect to our statutory consolidated financials and assets, including riskbased disclosure of our balance sheet that separates out client and non-recourse assets and liabilities, and discontinuing "Pro Forma" financial reporting. We take investor feedback seriously and that feedback has been that more detailed disclosure with respect to our consolidated P&L financials and assets is needed in lieu of Pro Forma numbers.



Corporate Structure and Earnings Segments

- Asset Management, Real Estate, Value-Add, Clean Energy, Other





			(Million yen)
	Feb 14	Feb 15 Q1	Change (YoY)
Total Assets	114,944	136,407	21,463
Cash and Cash Equivalents	24,991	20,493	- 4,498
Operational Investments in Loans	1,100	2,100	1,000
Operational Investments in Securities	3,583	2,247	- 1,336
Real Estate Held for Sale	54,084	70,168	16,084
Fixed Assets	21,300	30,614	9,314
Intangible Assets	2,686	2,669	- 17
Investments in Securities	4,278	4,409	131
Others	4,022	5,807	785
Liabilities	64,102	83,910	19,808
Interest-Bearing Debts (excl. Non-Recourse Loans)	30,200	44,399	14,199
Non-Recourse Loans	24,606	28,285	3,679
Others	9,296	11,226	1,930
Net Assets	50,842	52,497	1,655
Shareholders Equity	48,460	49,927	1,467
Minority Interests and Other	2,382	2,570	188

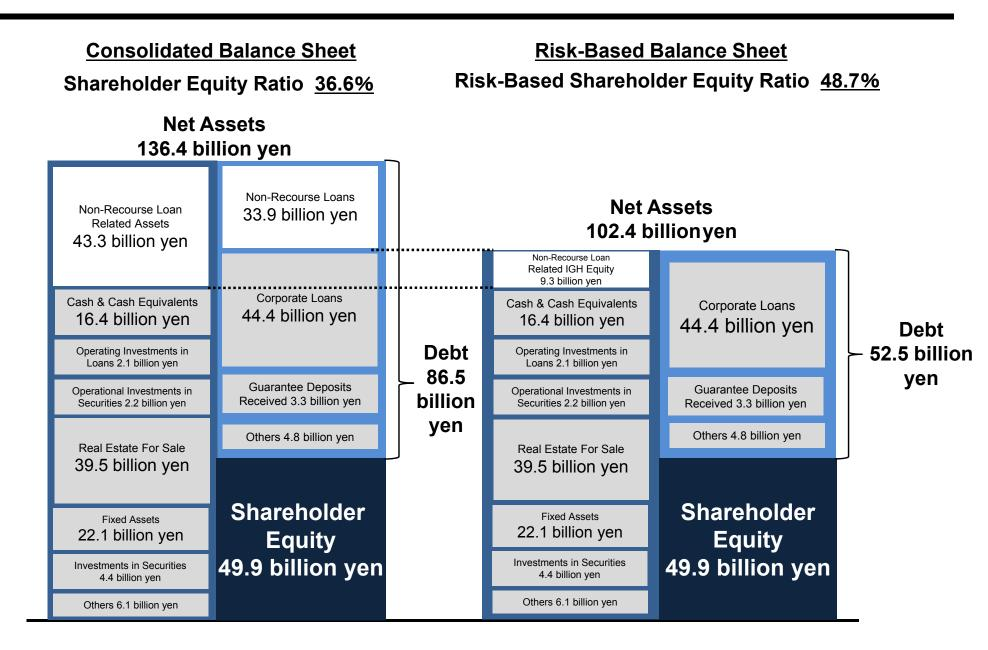


	Feb 2014	Feb 2015 Q1		Market Value	Unrealized Gain
	Feb 2014	Feb 2015 Q1	Change (YoY)	Market value	Unrealized Gain
Cash and Cash Equivalents	24,991	20,493	-4,498	20,493	0
Operational Investments in Securities	1,100	2,100	1,000	2,100	0
Real Estate	1,100	1,100	0	1,100	0
Value-Add	0	1,000	1,000	1,000	0
Operational Investment in Securities	3,583	2,247	-1,336	2,620	373
Real Estate	369	0	-369	134	134
Value-Add	2,125	999	-1,126	1,237	238
Others	1,090	1,248	158	1,248	0
Real Estate For Sale	54,084	70,168	16,084	81,769	11,601
Real Estate	17,187	25,226	8,039	31,884	6,658
Value-Add	36,897	44,943	8,046	49,885	4,942
Fixed Tangible Assets	21,300	30,614	9,314	33,212	2,598
Asset Management	48	49	1	50	1
Real Estate	16,876	17,950	1,074	20,132	2,182
Value-Add	371	7,027	6,656	7,441	414
Clean Energy	3,939	5,526	1,587	5,526	0
Unallocated	66	63	-3	63	0
Fixed Intangible Assets	2,686	2,669	-17	2,669	0
Investments in Securities	4,278	4,409	131	4,409	0
Others	4,278	4,409	131	4,409	0
Other Assets	2,922	3,707	785	3,707	0
Total	114,944	136,407	21,462	150,979	14,572





Risk-Based Balance Sheet





(Million yen)

	Feb 14 Q1	Feb 15 Q1	YoY	Forecast	vs Full-Year Forecast	Feb 14 Full-Year
Revenues	11,023	6,528	59%	42,000	16%	35,101
Cost of Revenues	9,385	3,270	_	_	_	27,666
Gross Profit	1,638	3,257	199%	_	_	7,435
SG&A	870	1,021	_	_	_	3,522
Operating Profit	767	2,236	292%	7,700	29%	3,912
Non-Operating Gain (Loss), net	- 25	- 180	_	_	_	- 315
Recurring Profit	742	2,056	277%	6,500	32%	3,597
Extraordinary Gain (Loss), net	668	-	_	-	_	336
Pre-tax Profit	1,410	2,056	_	-	_	3,933
Тах	14	147	_	_	_	- 573
Minority Interests	34	44	_	_	_	- 19
Net Profit	1,360	1,864	137%	6,055	31%	4,526



Consolidated P&L: Gross Profit Segment Breakdown

Note: Operating Profit Segment Breakdown on p. 10

(Million yen)

							(winnon yen)
Segment		Revenues			YoY		
Segment	Feb 14 Q1	Feb 15 Q1	Change	Feb 14 Q1	Feb 15 Q1	Change	(Gross Profit)
Asset Management	1,149	1,095	- 54	704	559	- 145	79%
Asset Management Fees	336	424	88	296	411	115	139%
PM / BM Fees	517	631	114	113	112	- 1	99%
Others	294	38	- 256	294	34	- 260	12%
Real Estate	556	1,322	766	325	1,003	678	309%
Rental Income	556	871	315	325	552	227	170%
Real Estate Sales	0	451	451	0	451	451	-
Value-Add	8,912	3,964	- 4,948	597	1,638	1,041	274%
Rental Income	829	926	97	325	523	198	161%
Real Estate Sales	8,082	3,037	- 5,045	286	1,115	829	390%
Others	0	0	-	- 14	0	14	-
Clean Energy	0	125	125	- 4	39	43	-
Other	405	19	- 386	15	15	0	100%
Advisory Fees	13	20	7	13	20	7	154%
Securities Sales	391	-1	- 392	6	0	- 6	-
Others	0	0	0	- 4	- 5	- 1	125%
Total	11,023	6,528	- 4,495	1,638	3,257	1,619	199%



Consolidated P&L: Segment Q1 Actual vs Full-Year Forecast

			2015/02 1Q Perform	ance (3M)			Full-	Full-Year Forecast	
Segment	External Sales	Change	Gross Profit	Change	Operating Profit	Change	Revenues	Gross Profit	Operating Profit
Asset Management	1,095	30%	559	34%	207	39%	3,634	1,667	536
Asset Management Fees	424	34%	411	35%	-	-	1,234	1,185	-
PM / BM Fees	631	26%	112	24%	-	-	2,393	477	-
Others	38	633%	34	567%	-	-	6	6	-
Real Estate	1,322	9%	1,003	25%	831	28%	15,591	4,064	3,000
Rental Income	871	16%	552	15%	-	-	5,307	3,574	-
Real Estate Sales	451	4%	451	92%	-	-	10,284	490	-
Value-Add	3,964	18%	1,638	28%	1,412	29%	21,983	5,813	4,905
Rental Income	926	24%	523	22%	-	-	3,870	2,333	-
Real Estate Sales	3,037	17%	1,115	32%	-	-	18,113	3,480	-
Others	0	-	0	-		-	0	0	-
Clean Energy	125	16%	39	20%	-41	-	793	197	-157
Other	19	-	15	-	-4	-	0	0	-43
Advisory Fees	20	-	20	-	· -	-	0	0	-
Securities Sales	-1	-	0	-	· -	-	0	0	-
Others	0	-	-5	-		-	0	0	-
Total	6,528	16%	3,257	28%	2,405	29%	42,000	11,742	8,241
Adjustment (including offsets of cross-segment transactions)	-	-	-		-169	-			-541
Total	6,528	16%	3,257	28%	2,236	29%	42,000	11,742	7,700



(Million ven)

Significant Unrealized Gains on Balance Sheet

<u>Real es</u>	tate directly hel	<u>d by IGH (either</u>	on IGH balance	sheet or in S	PCs where IGH is sole	equity holder)		(Million yen)
	Location	Acquisition Value	Book Value (after write- down)	NOI	Cap rate (at Acquisition) NOI / Acquisition Value	Cap Rate (current) NOI / Book Value after write-down	Appraisal Value as of February 2014	Unrealized Gain
	Tokyo	48,231	44,513	2,853	6.4%	6.8%	52,495	7,982
	Outside Tokyo	44,214	42,208	2,960	6.8%	7.2%	47,535	5,327
	Total	92,444	86,721	5,813	6.6%	7.0%	100,030	13,309

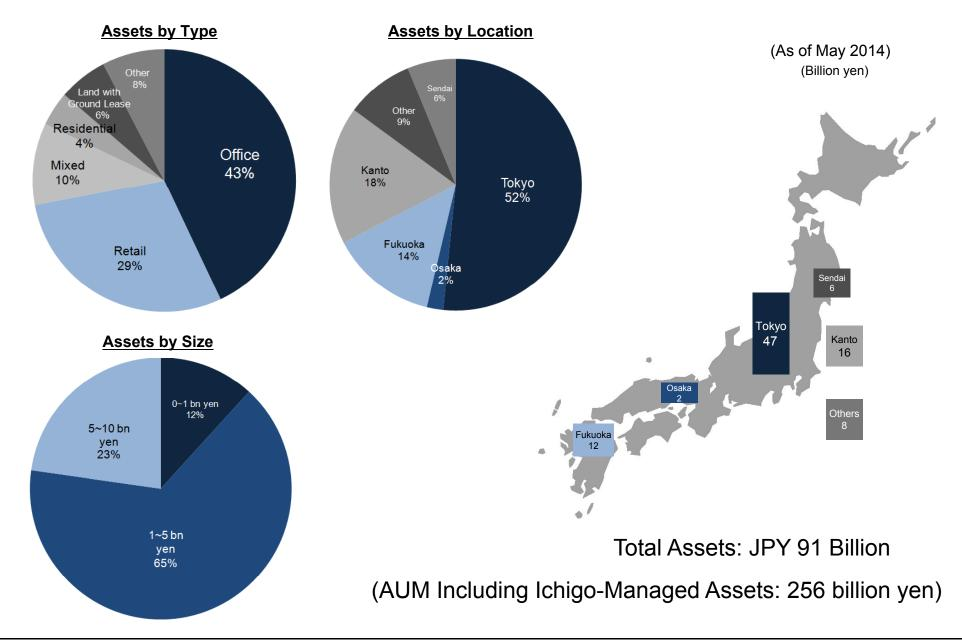
(Note) Excludes two development assets (c. JPY 1,150M) which are not currently generating NOI

Real estate held by IGH within IGH-managed funds (SPCs) where there are other non-IGH equity holders

Location	Acquisition Value	Book Value as of May 2014	Appraisal Value as of May 2014	Unrealized Gain
Equity Investments	2,066	1,227	1,885	+667



IGH-Owned Real Estate Asset Breakdown





© 2014 Ichigo Group Holdings Co., Ltd. All rights reserved.

Appendix: About Ichigo Group



Full Service Real Estate & Clean Energy



Scott Callon

Kenji Iwasaki

Scott Callon Chairman & Representative Statutory Executive Officer

Callon has lived in Japan since 1994. Previous to Ichigo, he was with he Japan Development Bank, Bankers Trust, and the UK Prudential Group, and was Managing Director & Head of Equities of Morgan Stanley Japan. He established Ichigo Asset Management in 2006. He has been Chairman and Representative Statutory Executive Officer since October 2008. Callon is one of three judges for the Tokyo Stock Exchange's annual Corporate Value Improvement Award, as well as a member of the Japanese government's Competitiveness and Incentives for Sustainable Growth: Building Favorable Relationship between Companies and Investors Project in the Ministry of Economy, Trade, and Industry.

Kenji Iwasaki

President & Representative Statutory Executive Officer

Iwasaki has been President and Representative Statutory Executive Officer since October 2008, with 18 years of real estate experience. From 2004-2008, he was the head of the Company's real estate fund business. Prior to joining the Company in 2001, he was engaged in urban development projects at Fujita Corporation.

Ichigo comes from an ancient Japanese proverb, Ichigo Ichie, meaning "One lifetime, one encounter"

As the core company of the Ichigo Group, Ichigo Group Holdings seeks to serve the needs of society by investing in Japanese real estate. We draw upon our extensive experience in real estate and financial services to provide our shareholders and clients secure long-term returns. As Japan's first zero-carbon public real estate firm, we are deeply committed to supporting the balanced, green, and ecologically-responsible development of Japan's economy and society through our real estate investment activities.

We were established in March 2000 and listed on NASDAQ Japan (now JASDAQ) in November 2002. We are focused on stable and profitable growth for our shareholders.

To strengthen Ichigo Group's capabilities as a real estate owner/operator, we merged our key real estate subsidiaries on July 1, 2012. The mergers bring together our J-REIT and private equity real estate asset management companies, providing more scale to our teams and enabling us to add further value to small-to-mid-sized assets and ground leases. We operate and add value across the full spectrum of Japanese real estate assets, including a Tokyo Stock Exchange-listed J-REIT (Ichigo REIT, 8975), private equity real estate funds, property management, and facility management.

In addition, in 2012 we launched a clean energy business which produces megasolar power nationwide.

We look forward to building upon our track record as a Japanese real estate services provider, creating success for our clients and our shareholders while being ever-mindful stewards of both society and our environment.



© 2014 Ichigo Group Holdings Co., Ltd. All rights reserved.

Corporate History

A Pioneer in the Real Estate Securitization and Fund Businesses in Japan

- 2000 March Establish PI Technology Co., Ltd.
 - April Establish Asset Managers Co., Ltd.
- **2001 August** Asset Managers arranges the securitization of assets from the Ikebukuro store of The Seibu Department Stores, Ltd. **September** Merger between Asset Managers and PI Technology

Successful Public Listing, Accelerated Business Expansion

- **2002** November List on NASDAQ Japan (now JASDAQ, Ticker:2337)
- 2006 May Set up a board committee system to support corporate governance
- **December** Acquire an equity stake in CITIC International Assets Management Limited, part of the CITIC Group, China's largest banking and financial services group
- 2007 April Establish private equity real estate fund management company
- 2008 March Establish Group holding company

Ichigo Trust Becomes Major Shareholder, Focus on the Core Business of Japanese Real Estate Asset Management

- **2008 August** Bolster capital through a third-party allotment of new shares to Ichigo Trust
- **October** Appoint Scott Callon and Kenji Iwasaki as Chairman and President, respectively
- 2009 February Win noteholder approval to strengthen Group balance sheet by revising terms of the Zero Coupon Convertible Notes due March 18, 2011

Full-Service Real Estate and Clean Energy

- **2010 February** Ichigo Trust becomes our controlling shareholder
 - September Change in Company Name to Ichigo Group Holdings Co., Ltd.
- **2011 January** Acquire Japan Office Advisors, Inc., the asset manager of a J-REIT, Japan Office Investment Corporation (Ticker: 8983) Establish Ichigo Estate Co., Ltd., specializing in small-sized assets and ground leases
 - **March** Japan Office REIT renamed Ichigo Real Estate Investment Corporation (Ticker: 8983)
 - August Acquire Fund Creation REIT Advisers Co., Ltd., the asset manager of a J-REIT, FC Residential Investment Corporation ("FCR", Ticker: 8975)
 - **November** Merger between FCR and Ichigo Real Estate Investment Corporation (New REIT name: Ichigo Real Estate Investment Corporation, Ticker: 8975)
 - Merger between the two REIT asset management companies
- 2012 July Merger between J-REIT and private equity real estate fund management companies (New name: Ichigo Real Estate Investment Advisors Co., Ltd.)
 - Merger between Ichigo Estate and Ichigo Solutions Co., Ltd. (New name: Ichigo Estate Co., Ltd.)
 - Establish Ichigo Global Capital Co., Ltd. specializing in cross-border fundraising and M&A advisory
 - Ichigo's Miyake wins a silver medal at London Olympics, the first Japanese medalist in women's weightlifting
- **November** Establish Ichigo ECO Energy Co., Ltd., specializing in clean energy
- **2013** November Ichigo Group and Ichigo REIT simultaneous PO (Japan's first double PO)



Ichigo Group Holdings Co., Ltd. Company Profile

Name	Ichigo Group Holdings Co., Ltd.			
Address	The Imperial Hotel Tower, 1-1-1 Uchisaiwaicho,	Chiyoda-ku, Tokyo	100-0011	
Established	March 17, 2000	Board and Senior Executives	8 Directors, of which 12 Executive Officers	5 Independent Directors
Paid-in Capital	26,443 million yen (as of May 2014)		Scott Callon	Chairman & Representative Statutory Executive Officer
Major Shareholder	Ichigo Trust (as of February 2014)		Kenji Iwasaki Minoru Ishihara	President & Representative Statutory Executive Officer Executive Vice President & Statutory Executive Officer
Business	Full-Service Real Estate and Clean Energy		Takashi Minamikawa	(Real Estate Services)
Registrations & Licenses	First-class Architectural Firm, Tokyo Metropolitan Government registration #55543 Real Estate Business, Tokyo Metropolitan Government (1) registration #90527 Construction Licenses, Tokyo Metropolitan Government (26) registration #141677	Statutory Executive Officers (as of March 1, 2014)	Eri Murai Katsuhiko Hattori Haruki Nakane Hiroshi Shimazu Hisayoshi Towata	Officer (Finance) Senior Statutory Executive Officer (Administration & HR) Statutory Executive Officer (Engineering, Environmental & Architectural Solutions) Statutory Executive Officer (Compliance) Statutory Executive Officer (Audit) Statutory Executive Officer (Finance)
Listed Exchange	JASDAQ (Security code: 2337)		Kenichi Nagao	Statutory Executive Officer (Business Development, Special Projects)
Consolidated Subsidiaries	57 companies (as of May 2014)		Takeyuki Yoshimatsu Masaaki Yajima	Statutory Executive Officer (Business Management) Statutory Executive Officer (Real Estate Services)
Website	www.ichigo-holdings.co.jp/english	Company's Shareholders' Me	eting	
	Audit Commitee Compensatic Compensatic Committee Group Managen Committee	ttee Board of Directo	Compliance Committee Audit Compliance	
	Office Assets Adminis Residential Assets HR Retail/Hotel Assets Ichigo U	tration P S Iniversity B	vstems Fir usiness Development Ac	Finance Isiness Planning hance counting becial Projects

(As of March 1, 2014)



PM&BM Development

Group Structure

- Core Businesses: Full-Service Real Estate and Clean Energy
- Launched Clean Energy Business in November 2012
- Actively Promoting CSR through Environmental Activities and Sports Sponsorship



Hiromi	Miyake
	ivilyane

	Grou (Asse	thigo Group Holdings Co., L JASDAQ: 2337 (Holding Company) Strategy/Investment Management Warehousing for AM Business, Principa ting, Real Estate Services, etc.)		一期一 ICHIG
AM Business	Real Estate Solutions Business	ECO Energy Business	Retail PM Business	FM Business
Ichigo Real Estate Investment Advisors Co., Ltd. AM for Ichigo REIT (8975) and private equity RE funds Formed from the merger between J-REIT AM company and private equity RE funds AM company in July 2012	Ichigo Estate Co., Ltd. Real estate solutions business in small-sized assets & ground leases Serves REIT's warehousing function	Ichigo ECO Energy Co., Ltd. Clean energy businesses, including megasolar power production nationwide, ECO- related consulting, energy conservation, and LED exterior lighting enhancements	Ichigo Marché Co., Ltd. Operates Matsudo Nanbu Wholesale Market in Chiba Miyako City Co., Ltd. Operates Miyako City, large-scale shopping mall in Miyazaki Prefecture, Kyushu	Takara Building Maintenance Co., Ltd Comprehensive Facilities Management (FM) Business

These materials were prepared to explain the Company's businesses and are not for the purpose of soliciting investment in marketable securities issued by the Company. The Company does not guarantee the accuracy of the figures, information, estimates or other statements included herein, and accepts no responsibility for damages or losses arising through the use of the figures, information, estimates or other statements contained herein.

These materials are based upon information available as of the publication date, and may contain forward-looking statements pertaining to the Company's expectations, targets, plans and strategies. Such forward-looking statements are not facts, but are the result of management's judgment based on information currently available. Actual operating results or developments concerning the Company may differ substantially from those indicated by forward-looking statements. The information enclosed is subject to revision without prior notice.



Ichigo Group is Japan's first zero-carbon listed real estate company. We are taking responsibility for our environmental footprint by offsetting our carbon emissions as well as working with organizations to invest in low-carbon technologies.

Contact: Ichigo Group Holdings Co., Ltd. Investor Relations

TEL: +81-3-3502-4818 FAX:+81-3-3502-4801 E-mail: IR@ichigo-holdings.co.jp www.ichigo-holdings.co.jp/english